

Paul at Troas













Can you put the pictures in the right order to tell the story?

Wordsearch

Find all the words in the wordsearch and then see if you can fit them into the spaces below to give something Paul said.

m	r	р	W	g	С	g	h	g	g
а	a	b	i	r	0	n	t	n	0
У	С	٧	0	m	n	i	r	i	S
J	e	S	U	S	S	у	0	h	р
n	У	I	n	0	i	f	W	t	e
е	С	a	r	g	d	i	у	0	I
С	0	m	р	I	e	t	e	n	d
L	0	r	d	С	r	S	d	n	a
t	h	e	r	е	٧	е	W	0	Н
f	i	n	i	S	h	t	a	S	k

H my
life w to me, if
a the t the
L has me -
t task of to the
of God's

and	complete	consider	finish	given	gospel
grace	however	Jesus	Lord	may	nothing
only	race	task	testifying	the	worth

aul's friends



TIMOTHY was born in (ACts 16 V 1). His mother wasand his

grandmother was (2 Timothy 1 V 5)



TITUS 2 Corinthians 7 V 6-7 describe how much he helped Paul at




PHILEMON was another friend of Paul. Paul described him as

(Philemon v 1)



Paul wrote letters to these three friends. The letters are now books in the New Testament. earn to say them in

order.



Mark Paul's 3rd journey with a coloured line on the map. The start of the journey is in Acts 18 V 23. Paul went from AntiOCh through Galatia and Phrygia to Ephesus. He spent

in Asia (Acts 19 V 10) and then went through Macedonia and Greece to Corinth. Then he went back the way he had come, to Troas and Ephesus, then by sea south of Cyprus, to Jerusalem (Acts 21 v 17).



Some readings for next week:

Sunday	Acts 2	verses 1-3
Monday		verses 6-8
Tuesday		verses 9-12
Wednesday		verses 16-19
Thursday		verses 22-24
Friday		verses 25-28
Saturday		verses 35-38

In these readings, notice how many people Paul said 'goodbye' to. Have you got a friend or member of your family, who you don't see very often? Say a prayer for them.

Eutychus

Materials:

- · paper fastener
- · paper plate
- · scissors
- · crayons
- · card

Ellue the picture wheel to card, colour it and cut it out along the dotted line. Make a small hole exactly at the centre of the paper plate. Use the picture wheel to retell the story.

colour

ted

out this

template, place

it on the plate with

the point at the centre,

and draw round the solid line.

Cut the wedge shape

