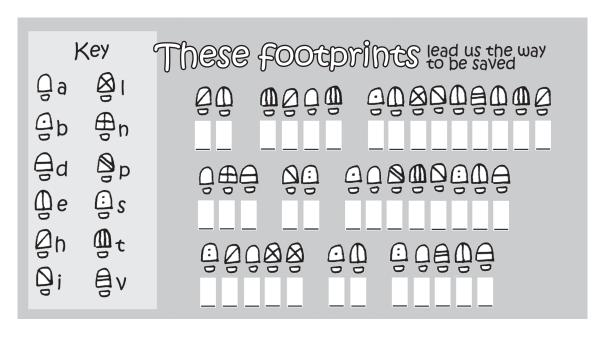

Philip and the Ethiopian



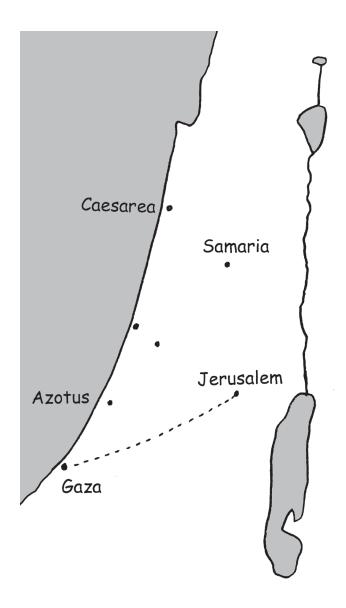


Write what Philip and the Ethiopian say in the right places

- If you believe with all your heart you may
- baptised?



Philip's travels



With a coloured line

draw the route of Philip's journeys.

ACts 8 V 1

٧5

V 26

V 40

Where did he end up?

ACts 21 V 8-9

Now mark Lydda and Joppa

You will learn more about them next week.

JOPPa is a port. It became known as Jaffa.

What comes from Jaffa? It is now called Yafo and is part of the largest city in Israel, Tel Aviv.

Some readings for next week:

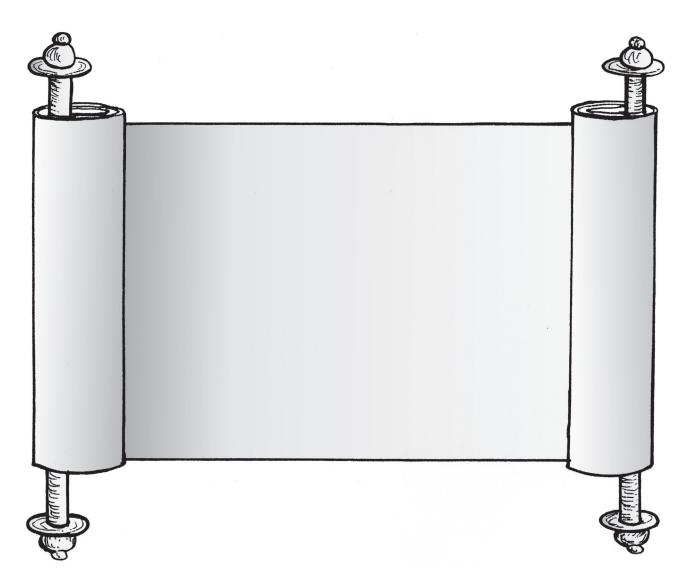
Sunday	Acts 8	verses 9-12 H
Monday		verses 13-15 fi
Tuesday		verses 17-20 F
Wednesday		verses 22-25 (
Thursday		verses 26-30 C
Friday		verses 31-35
Saturday		verses 36-40

How did Simon think that he could get a gift from God?

How was the eunuch getting a gift from God? (see Friday's reading).

Do you learn from the Bible?

The Ethiopian's scroll



You will need:

- 1. 2 pieces of dowel about 18 cm long
- 2. Paper or thin card 12 cm wide and at least 30 cm long
- 3. Beads, thick card, glue and pens

What to do:

- 1. Fasten a piece of dowel to each end of the paper with glue or staples. Roll the two pieces of wood to the centre to make a closed scroll.
- 2. Open the scroll and write the passage the Ethiopian was reading.
- 3. To finish the scroll handles, cut four small card circles and glue them to the ends of the dowel. Glue beads onto the card circles.