
# Blind Bartimaeus

Mark 10 v 46-52

Here are some pictures of things that Bartimaeus would have seen for the first time. Inside each picture there are the letters of two

mixed-ip words. Try to Unjumble the words and then look for them in the



My prayer ...

Thank you God that I can see

## Needy people

#### Read **Psalm 146** V **7-9**, and write down the needy people **GOd** helps


Jesus also helped needy people. Think about the miracles he did. The pictures and the references below will help you. Match them

with the list you have already written.

Matthew 11 v 2-5

Matthew 11 v 28-30


Matthew 15 v 29-32

Matthew 15 v 36-37

Mark 7 v 25-30

Luke 7 v 11-16

Luke 13 v 10-13



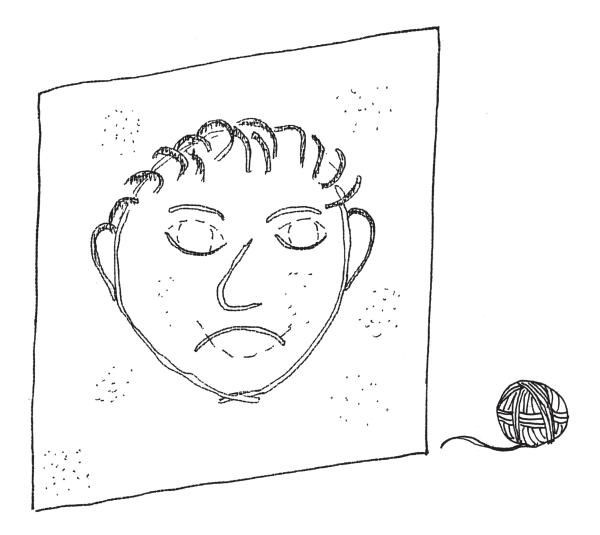
#### Some readings for next week:

Sunday	Mark 10	verses 46-52
Monday	Mark 5	verses 22-26
Tuesday	Matthew 9	verses 27-31
Wednesday	John 9	verses 6-7
Thursday	Matthew 23	verses 23-24
Friday	2 Peter 1	verses 5-6,9
Saturday	Isaiah	verses 5-7

Notice the different ways Jesus healed blind people. In the readings for Thursday and Friday, see if you can understand what Jesus and Peter meant by being 'blind'. Saturday's reading is about what it will be like when Jesus comes back.

### You will need:

- 1. Sheet of coarse sand paper
- 2. Knitting wool different colours



Build up the face of Bartimaeus using different coloured wools. You should find that the wool will stick well to the sand paper, but it can also be easily rearranged to change the eyes and mouth to go with the story.