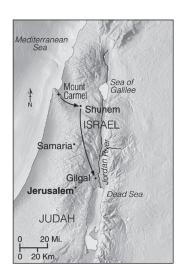
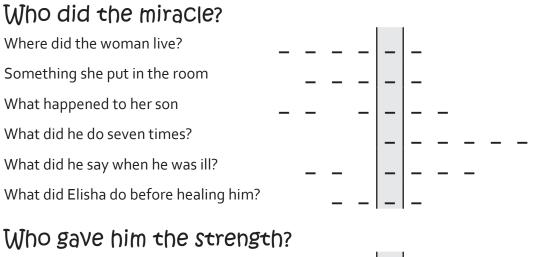
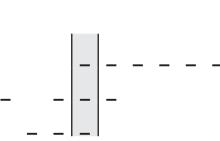
Elisha repays the Shunammite's kindness





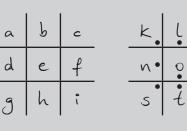


What was Elisha's servant's name? What did Elisha give the woman? What did they lie the boy on?



Solve the code

Use this key to see how Elisha and the Shunammite woman helped each other



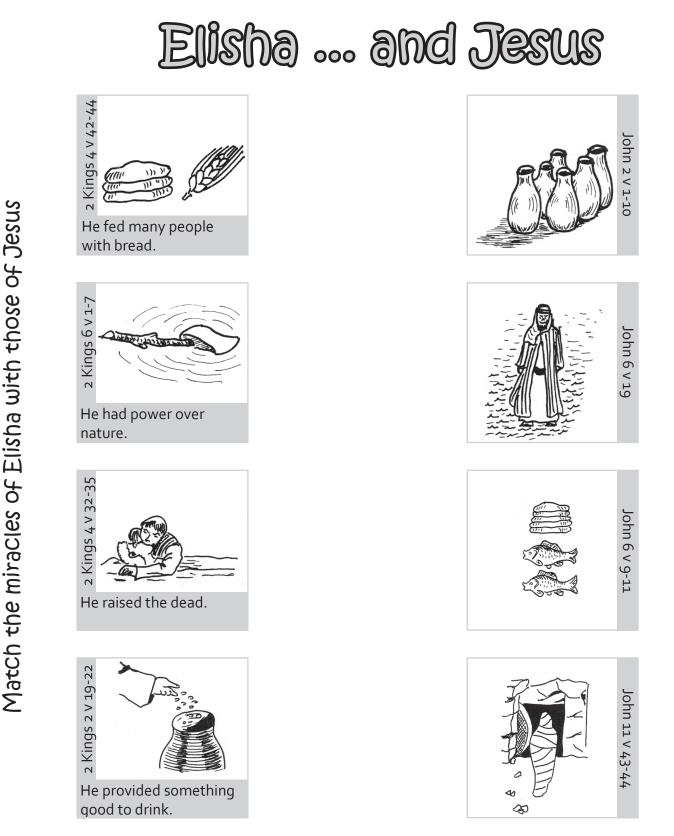


٢

TUNTU DU CENT VIEV EDON LVER TI

תחרדב סחת ששש בסט ב אחת במעדר במחשט

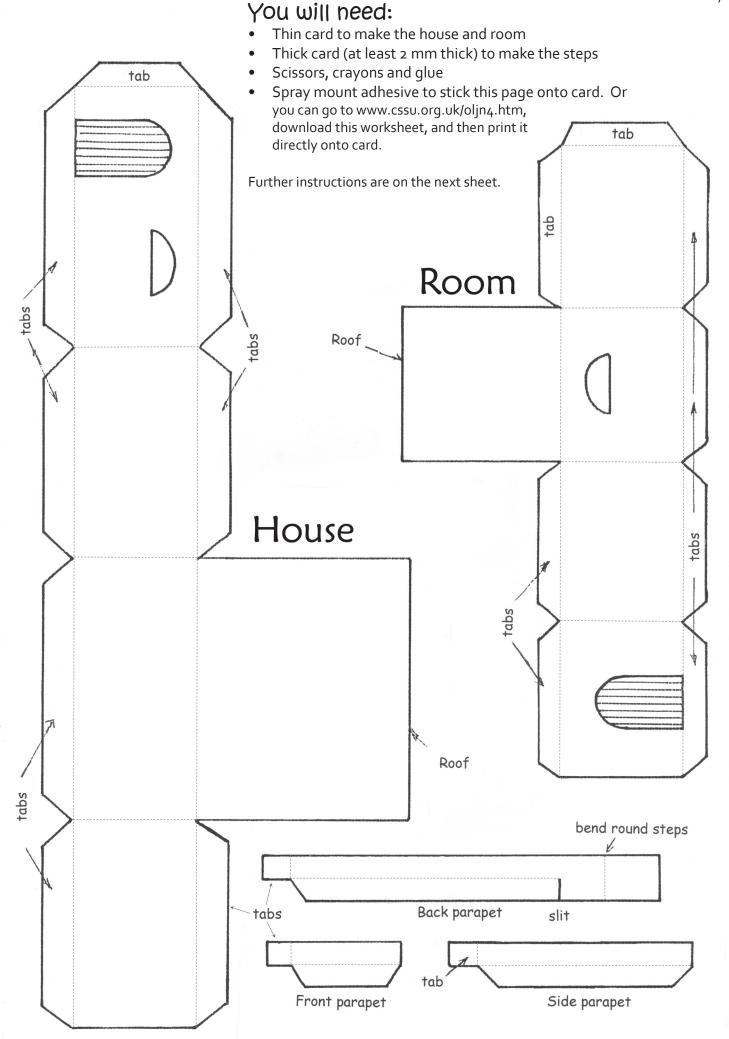
Lesson 63 - Now something harder ...



Some readings for next week:

Sunday	2 Kings 4	verses 8-12
Monday	, i i i i i i i i i i i i i i i i i i i	verses 13-16
Tuesday		verses 17-21
Wednesday		verses 22-25
Thursday		verses 25-26
Friday		verses 30-33
Saturday		verses 34-37

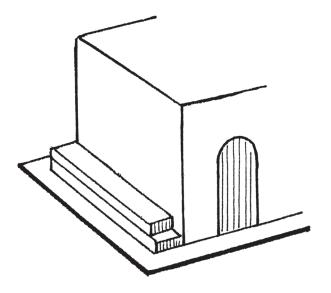
Notice what the Shunammite woman said to her husband and to Gehazi which showed that she thought Elisha was the only person who could help her. Can you find a verse which shows that she was right?



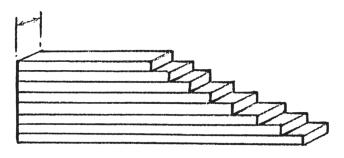
Lesson 63 - Craft activity (continued)

What to do

- Cut out all the parts on the previous sheet, score along the faint dotted lines, and bend them into block shapes.
- 2. Fix the tabs and the roof with glue.
- Mount the house onto a stiff card base.
 This should have a border of around 6 cm all round the base of the house.

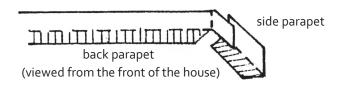


4. Build up the steps at the side of the house using layers of thick card.



5. Fix the small room on top of the roof .

6. Fix the parapet, folding along the dotted



line and glueing into position on the roof edge. The parapet around the steps is not folded but cut and glued to the back and sides of the steps.

