## The Parable of the Sower



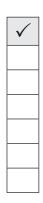


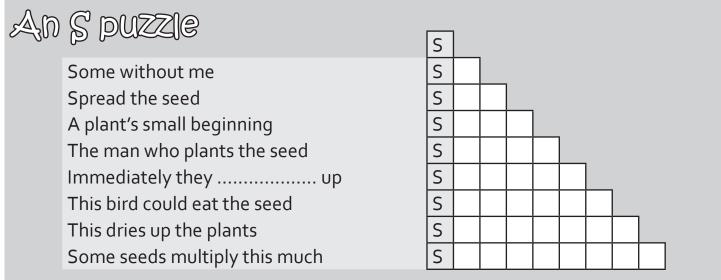
Lesson 93

**Find four** places in the picture where the seed might fall and draw how the plants would grow.

### Tick if this is true of you

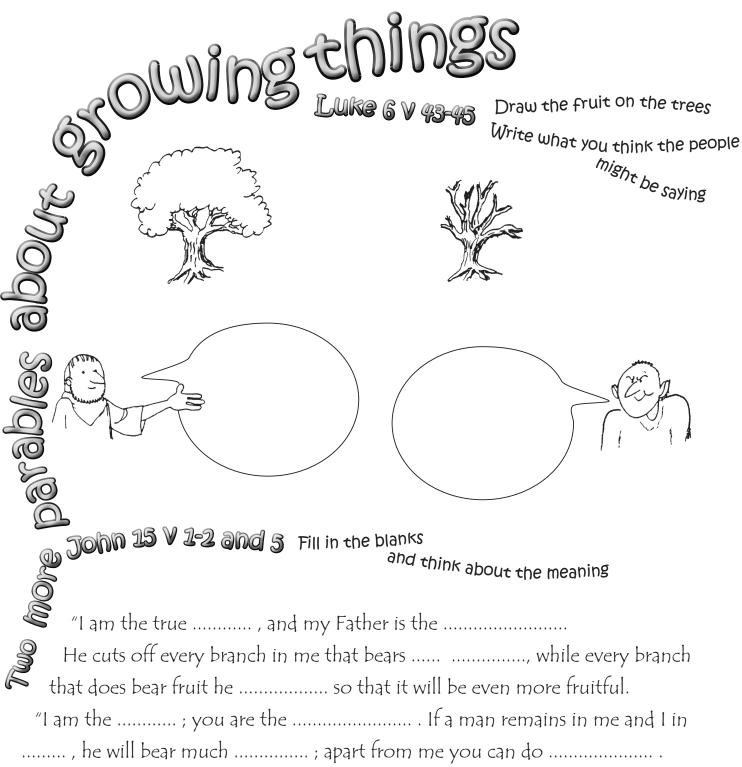
I listen to the stories of Jesus I forget them by tomorrow I think about them sometimes I try to be good and kind because of Jesus When I am bad I forget Jesus I am glad when I can help other people





Sixtyfold is an old fashioned word used in the VA Bible (look it up in Matthew 13 v 8). It means sixty times.

Lesson 93 - Now something harder ...




#### Some readings for next week:

| Sunday    | Matthew 13 | verses 1-6       | As you read these verses       |
|-----------|------------|------------------|--------------------------------|
| Monday    |            | verses 7-12      | think about the Samaritans,    |
| Tuesday   |            | verses 18-21     | some of the disciples,         |
| Wednesday |            | verses 22-23     | the chief priests, and Judas.  |
| Thursday  | John 4     | verses 39-42     | What sort of seed do you think |
| Friday    | John 6     | verses 60, 66-69 | they were?                     |
| Saturday  | Luke 22    | verses 1-6       | Who would you like to be like? |

# 0 0 0 MIZINIZ/// $\Box L$ %(O)/{V/

### You will need:

- 1. Card and colouring materials for a backdrop
- 2. A seed tray
- 3. Soil or compost,
- 4. Pebbles and stones
- 5. Spiky twigs
- 6. Sand
- 7. Small cards
- 8. Lollipop sticks
- 9. Sticky tape or glue



### What to do:

- 1. Fill the seed tray with various materials to make the field
- 2. With cards and lollipop sticks make labels for each part
- 3. Colour the backdrop and stick it to the back of the tray
- 4. Cut out the text on the left, maybe colour it, and stick it to the front of the tray

